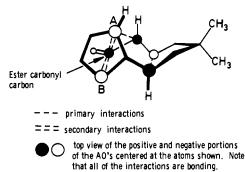
Scheme III



lecular approach is superior for the following reasons. (1) Excess diviphile is required in the intermolecular route to avoid side reactions. While it is generally easy to recover the diylophile, distillation and/or chromatography is required; with the intramolecular approach, the divlophile is built in, thereby obviating removal of excess divlophile. (2) The intermolecular trap leads to a mixture of stereoisomers whereas the intramolecular trap is highly stereoselective. (3) The intermolecular trap affords a mixture of regioisomers whereas the intramolecular trap is regiospecific. For example, an examination of diyl 1 reveals that the groups X, G, and the A-ring π bond can assume only one regioisomeric relationship upon closure to a tricyclopentanoid. This result is of use in regard to the synthesis of the coriolins and the antitumor agent diketocoriolin B.

We believe that the intramolecular 1,3-diyl trapping reaction represents a general and useful route to linearly fused tricyclopentanoids. We are presently exploring the conversion of 9 into (\pm) -hirsutene as well as the use of the intramolecular 1,3-diyl trapping reaction for the synthesis of the coriolins.

Acknowledgments. Financial support for this work was provided by the Cancer Research Coordinating Committee of the University of California and the National Cancer Institute, DHEW (Grant Number CA 21144-02), to whom we are most grateful. We whould also like to thank Professor George Büchi for sending us experimental details regarding a transformation similar to our conversion of 5 into 6.6

References and Notes

- (1) (a) Mellows, G.; Mantle, P. G.; Feline, T. C.; Williams, D. J. Phytochemistry **1973**, *12*, 2717. (b) Feline, T. C.; Mellows, G.; Jones, R. B.; Phillips, L. J. Chem. Soc., Chem. Commun. **1974**, 63. (c) Hashimoto, H.; Tsuzuki, K.; Sakan, F.; Shirahama, H.; Matsumoto, T. *Tetrahedron Lett.* **1974**, 3745. (d) Lansbury, P. T.; Wang, N. Y.; Rhodes, J. E. *Ibid.* **1972**, 2053. (e) Trost B. M.; Shuey, C. D.; DiNinno, F., Jr. *J. Am. Chem. Soc.* **1979**, *101*, 1284. (f) Ohfune, Y.; Shirahama, H.: Matsumoto, T. Tetrahedron Lett. 1976, 2795. (g) Hayano, K.; Ohfune, Y.; Shirahama, H.; Matsumoto, T. Ibid. 1978, 1991. (h) Takeuchi, T.; Takahashi, S.; linuma, H.; Umezawa, H. J. Antibiot. 1971, 24, 631. (i) Ayanoglu, E.; Gebreyesus, T.; Beechan, C. M.; Djerassi, C.; Kaisin, M. Tetrahedron Lett. 1978, 1671.
- (2) Bailey, D. M.; Johnson, K. E. J. Org. Chem., 1970, 35, 3574
- Bonjovkilan, R.; Ruden, R. A. J. Org. Chem. 1977, 42, 4095.
 Corey, E. J.; Suggs, J. W. Tetrahedron Lett. 1975, 2647.
 Satisfactory IR, ¹H NMR, elemental analyses, and/or high resolution mass
- spectra have been obtained. The complete spectral data will be reported in our full paper.
- (a) Freiesleben, W. Angew. Chem. **1963**, *75*, 576. (b) Büchi, G.; Berthet, D.; Decorzant, R.; Grieder, A.; Hauser, A. *J. Org. Chem.* **1976**, *41*, (6) 3208.
- (7) The selection of di(2,2,2-trichloroethyl) azodicarboxylate rather than dimethyl or diethyl azodicarboxylate for the Diels-Alder reaction allowed selective operation on the carbamate esters without concern for possible side reactions involving the lpha,eta-unsaturated ester group.
- (8) Little, R. D.; Carroll, G. L. J. Org. Chem., scheduled for publication. (9) Azo compound 8: 'H NMR (CDCl₃-Me₄Si) δ 7.01 (dt, 1 H, J = 8, 16 Hz, β -vinyl), 5.87 (dt, 1 H, J = 1, 16 Hz, α -vinyl), 5.40 and 5.17 (two br s, 1 H each, bridgeheads), 5.20 (t, 1 H, J = 8 Hz, C7-CHR), 3.78 (s, 3 H, CO₂CH₃), 2.05 (dd, 2 H, J = 1, 8 Hz, CH₂CH-CHCO₂CH₃), 1.90 (d, 2 H, J = 8 Hz, CH₂C(CH₃)₂), 1.2 (m, 4 H, RCH₂CH₂CH, 0.92 (s, 6 H, (CH₃)₂C).
- (10) There is a minor, but as yet uncharacterized product which is formed.
- (11) Linearly fused tricyclopentanoid 9: IR (film) 3050, 2950, 1735, 1385, 1370, and 1160 cm⁻¹; ¹H NMR (CDCl₃–Me₄Si) δ 5.2 (overlapping dt, 1 H, J = 2 3 Hz, vinyl), 3.61 (s, 3 H, CO₂CH₃), 2.58 (d, 1 H, J = 8 Hz, CHCO₂CH₃), 1.03 (s, 3 H, CH₃), 0.92 (s, 3 H, CH₃); ¹³C NMR (CDCl₃, note structure **9** for the

numbering system used) 26.7, 25.9 and 28.2 (gem-CH₃ groups), 37.0, 39.9, 40.9 (C₁₁), 47.3, 47.6, 50.5, 50.7, 51.4 (CO₂*C*H₃), 51.6, 117.5 (C₄), 154.5 (C₃), 175.1 (*C*O₂CH₃).

- (12) The secondary orbital interaction argument presumes that the degenerate pair of diyl NBMO's are perturbed so that the symmetric combination is the HOMO and the antisymmetric combination is the LUMO. For an analogous ordering of MO's see Siemionko, R.; Shaw, A.; O'Connell, G.; Little, R. D.; Carpenter, B. K.; Shen, L.; Berson, J. A. Tetrahedron Lett. 1978, 3529 -3532.
- (13)(a) Little, R. D.; Bukhari A.; Venegas, M. G. Tetrahedron Lett. 1979, 305-308; (b) Venegas, M. G.; Little, R. D. Tetrahedron Lett. 1979, 309-312.
- (14) The reported yields are not optimized.

R. Daniel Little,* George W. Muller

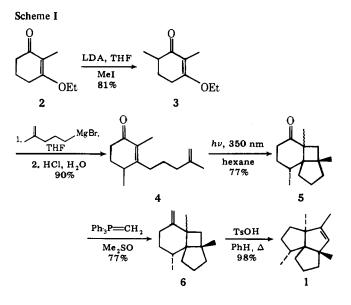
Department of Chemistry, University of California Santa Barbara, California 93106 Received July 13, 1979

Total Synthesis of (\pm) -Isocomene

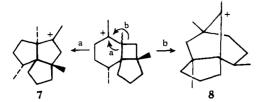
Sir:

The tricyclic sesquiterpene isocomene (1) was isolated in 1977 by Zalkow and co-workers¹ from rayless goldenrod (Isocoma wrightii), a plant notorious for its toxicity to cattle and sheep. Although compound 1 did not turn out to be the toxic constituent of the plant, its novel structure embodies an almost unique structural feature-three contiguous quaternary chiral centers-and constitutes a significant challenge to synthesis. In this communication we report the total synthesis of isocomene by an efficient route involving an intramolecular [2+2] photocycloaddition as the key bond-forming reaction (Scheme I). Though [2 + 2] cycloadditions are well known in synthesis, only recently has the intramolecular version been applied to a natural product.²

Enol ether 2, readily available from dihydroresorcinol,³ is methylated by the procedure of Stork and Danheiser⁴ to obtain 3 (81%). This material reacts with the Grignard reagent prepared from 5-bromo-2-methyl-1-pentene⁵ to afford an unstable alcohol which is treated with 5% aqueous HCl at 25 °C for 2 h to obtain dienone 4 (UV (hexane) λ_{max} 240 nm (log ϵ 4.14), 324 (1.52)) in 90% yield after simple chromatographic purification and bulb-to-bulb distillation. Irradiation of dienone 4 as a 10^{-2} M hexane solution with a Rayonet reactor using 350-nm lamps results in the formation of cycloadduct 5 (1 H NMR (CDCl₃) 0.83 (3 H, d, J = 7 Hz), 1.00 (3 H, s), 1.10 (3 H, s); IR (neat) 1705 cm⁻¹; UV (hexane) λ_{max} 283 nm (log



Scheme II



 ϵ 1.50), tailing to 340 nm) as a waxy solid (mp 63-68 °C) in 77% yield. Detailed examination of the reaction product by ${}^{1}H$ NMR, ¹³C NMR, LC, and GLC revealed the presence of only a single stereoisomer.

Although we were unable to induce 5 to undergo addition with a number of methylation reagents (MeLi, MeMgBr, $LiAlMe_4$) under a variety of conditions, seemingly owing to enolization,⁶ it did react with methylenetriphenylphosphorane (2 equiv, Me₂SO, 70 °C, 3 days) to furnish hydrocarbon 6 (IR (neat) 1640 cm⁻¹). Upon treatment with *p*-toluenesulfonic acid (0.3 equiv, benzene, reflux, 1 h), 6 provided racemic isocomene in 98% yield (mp 60-62 °C), possessing spectral data (¹H NMR, ¹³C NMR, IR, MS) identical with those contained in comparison spectra graciously supplied by Professor Zalkow.

While 1.2-alkyl shifts in cyclobutyl carbinyl cations have been studied,⁷ there are examples in which both modes of rearrangement to relieve the cyclobutane strain are observed. These are illustrated in Scheme II with our substrate. Migration of the ring fusion bond in sense a, as observed in this work, provides 7 and thence isocomene, while migration in sense b results in 8. Examination of molecular models suggests that migration in sense a, at least for a cis-fused bicyclo[4.2.0] system, would be disfavored, since the migrating bond lies in the nodal plane of the p orbital. An intriguing explanation for the observed behavior would be the obtention of trans-fused⁸ product from the cycloaddition, in which the ring fusion bond is favorably disposed for migration.

In conclusion, the synthetic approach described here stereoselectively provides (\pm) -isocomene in seven steps from an abundant, inexpensive, starting material. It is noteworthy for its brevity, high yield (>40%), and, with the photoaddition step, production of three contiguous, quaternary chiral centers exclusively with the stereochemistry necessary for the natural product. Its efficiency is illustrated by the preparation of ~ 3 g of the natural product by this route. We are continuing in our investigations of rearrangements of cyclobutylcarbinyl cations, including the acid-catalyzed reaction⁹ of 5.

Acknowledgments. I thank the Fannie & John Hertz Foundation for financial support in the form of a fellowship, Professor C. H. Heathcock for providing laboratory space and supplies (U.S. Public Health Services Grant No. CA-12617), and Professor W. G. Dauben and Dr. Todd Brookhart for invaluable advice on the photochemical cyclization step.

References and Notes

- (1) Zalkow, L. H.; Harris, R. N.; Van Derveer, D.; Bertrand, J. J. Chem. Soc., Chem. Commun. 1977, 456.
- (2)Oppolzer has recently described an intramolecular de Mayo reaction as applied to the total synthesis of longifolene: Oppolzer, W.; Godel, T. J. Am. Chem. Soc. 1978, 100, 2583.
- McCullough, J.; Kelly, J.; Rasmussen, P. J. Org. Chem. **1969**, *34*, 2933.
 Stork, G.; Danheiser, R. J. Org. Chem. **1973**, *38*, 1775.
 Gen, A.; Wiedhaup, K.; Swoboda, J.; Dunathan, H.; Johnson, W. J. Am. Chem.
- Soc. 1973, 95, 2656. (6) Quenching of the reaction mixture with MeOD-DCI led, not only to 5-d1, but
- also to a substantial amount of dideuterated ketone (MS). (7) A number of examples are found: (a) Hayano, K.; Ohfune, Y.; Shirahama,
- H.; Matsumoto, T. Chem. Lett. 1978, 1301. (b) Duc, K.; Fetizon, M.; Kone, M. Tetrahedron 1978, 34, 3513. (c) Manh, D.; Fetizon, M.; Flament, J. P. Ibid. 1975, 31, 1897. (d) Ohfune, Y.; Shirahama, H.; Matsumoto, T. Tetrahedron Lett. 1976, 2869.
- (8) We thank S. Graham for suggesting this possibility. The formation of transfused bicyclo[4.2.0] octanones by photochemical addition of cyclohexenones

is known: Corey, E.; Bass, J.; Le Mahieu, R.; Mitra, R. J. Am. Chem. Soc. 1964, 86, 5570. Experiments are currently underway to test this hypothesis

.; Jackson, T.; Peet, N.; Pond, D. Acc. Chem. Res. 1974, 7, (9) Cargill, R 106

Michael C. Pirrung

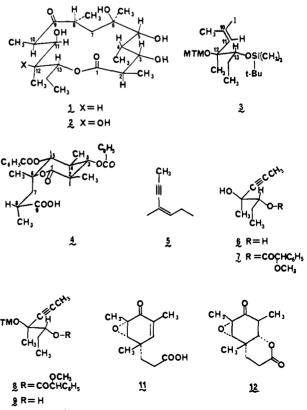
Department of Chemistry, University of California Berkeley, California 94720 Received July 20, 1979

Total Synthesis of Erythromycins. 5. Total Synthesis of Erythronolide A

Sir:

The total synthesis of erythronolide B(1), the biosynthetic progenitor of all of the erythromycins, has previously been reported.^{1,2} Herein we describe the first total synthesis of erythronolide A (2), the aglycone corresponding to the medically important antibiotic erythromycin A. The general strategy used for the synthesis of 2 is similar to that which led earlier to synthetic 1, although there are major differences between the two syntheses with regard to segments of the synthetic plan and individual chemical steps. The construction of the erythronolide A molecule (2) involved the key optically active intermediates 3 (dextrorotatory form) and 4 (dextrorotatory form).

The synthesis of (+)-3 in optically pure condition was accomplished as follows. Dehydration of 4-methyl-2-heptyn-4-ol (from reaction of 1-lithio-1-propyne and 2-pentanone in tetrahydrofuran (THF)) was effected by heating for 1 h at 100 °C with 0.1 equiv of p-toluenesulfonic acid monohydrate to afford after distillation a 93% yield of (Z)-4-methyl-4-hepten-2-yne (5) of 80% purity (1H NMR and gas chromatographic analysis) along with the E isomer (10%) and 4-propyl-4-penten-2-yne (10%), bp 46 °C at 45 Torr.³ Separation



10 R= Si(CH3)2 t-Bu